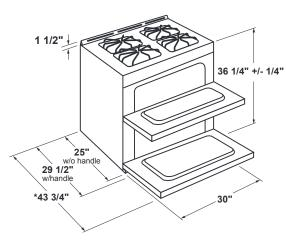
CGS990SETSS

GE Café[™] Series 30" Slide-In Front Control Gas Double Oven with Convection Range

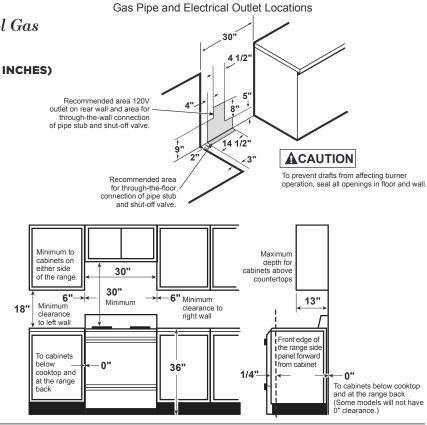
DIMENSIONS AND INSTALLATION INFORMATION (IN INCHES)

ELECTRICAL REQUIREMENTS: 120v; 60Hz, 15A

INSTALLATION INFORMATION: Before installing, consult installation instructions packed with product for current dimensional data.



*Dimensions are referenced from the point at the back of the range that will contact the rear wall first.



For island installation, Model CGS990, maintain 2-1/2" minimum from cutout to back edge of countertop and 3" minimum from cutout to side edges of countertop.

ADA

All GE ranges are equipped w an Anti-Tip device. The install of this device is an important, required step in the installatio



For answers to your Monogram, GE Café[™] Series, GE Profile[™] Series or GE Appliances product questions, visit our website at geappliances.com or call GE Answer Center[®] Service, 800.626.2000.

Specification Revised 5/16

CGS990SETSS

GE Café[™] Series 30" Slide-In Front Control Gas Double Oven with Convection Range

FEATURES AND BENEFITS

Double oven 6.7 cu. ft. total capacity - Large capacity is ideal for big meals

Gas Convection Oven - Circulates air throughout the oven cavity ensuring better baking and roasting results

Self-Clean Oven - Conveniently cleans the oven cavity without the need for scrubbing


Non-stick griddle - ideal for pancakes, bacon, sandwiches and more, the large non-stick griddle is convenient and easy to clean

 $20,\!000$ BTU tri-ring burner - Three-in-one burner is designed for accelerated boiling and gentle simmering

Precise Simmer burner - Allows for low, even heat distribution that is ideal delicate foods and sauces

Center oval burner - Oval fifth burner in the center of the cooktop is large to accommodate odd-sized cookware or griddles

Model CGS990SETSS – Stainless steel





Specification Revised 5/16